WIRING INSTRUCTIONS

TITLE BENCH GRINDERS

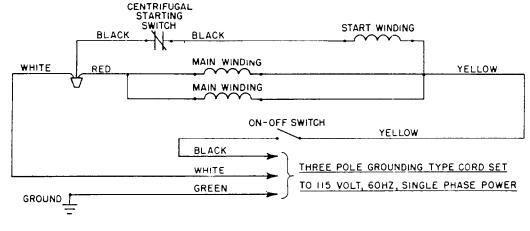
MILWAUKEE ELECTRIC TOOL CORP. 13135 WEST LISBON RD. BROOKFIELD, WIS

DATE AUG. '86

58-01-0026

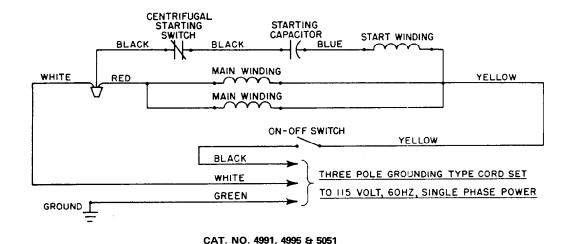
BULLETIN

SCHEMATIC DIAGRAM FOR SINGLE PHASE GRINDERS



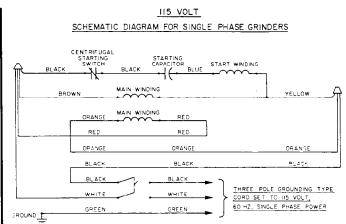
CAT. NO. 4931 & 4935

SCHEMATIC DIAGRAM FOR SINGLE PHASE GRINDERS



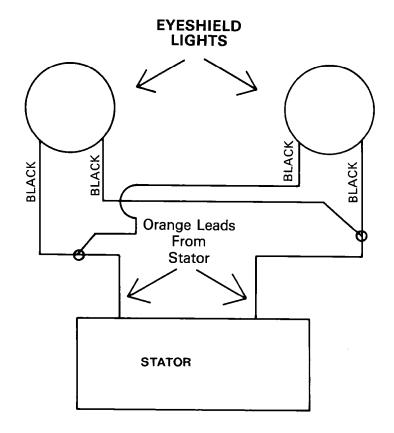
SCHEMATIC DIAGRAM FOR SINGLE PHASE GRINDERS

CENTRIFUGAL
STARTING
STARTING
SWITCH
BLACK
BL



CAT. NO. 5091

CAT. NO. 4931, 4991, 5051 & 5091 12 VOLT LIGHT SYSTEM



EYESHIELD LIGHT VOLTAGE IS OBTAINED FROM A SEPARATE ISOLATED COIL IN THE STATOR.